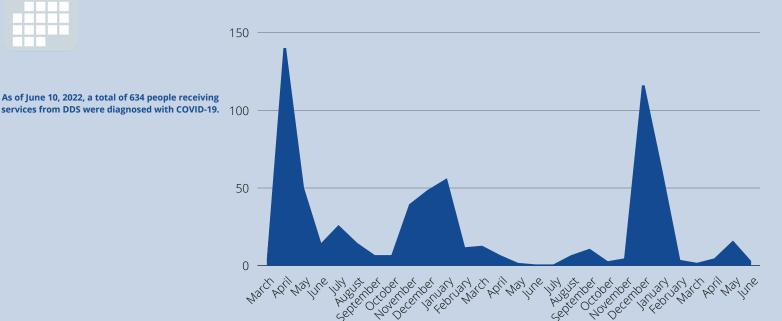
DDS COVID-19 DATA UPDATE

DATA COLLECTED FROM MARCH 2020 - JUNE 2022 ON PEOPLE RECEIVING SERVICES FROM DDS





PEOPLE DIAGNOSED WITH COVID -19 BY MONTH



PEOPLE DIAGNOSED WITH COVID-19 BY PLACEMENT TYPE



Corrections facilities -1 0.2% Nursing Home -2 0.4%

Supported Living - 300

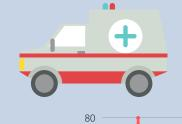
47.4%

Out of State Placement - 7 1.2%

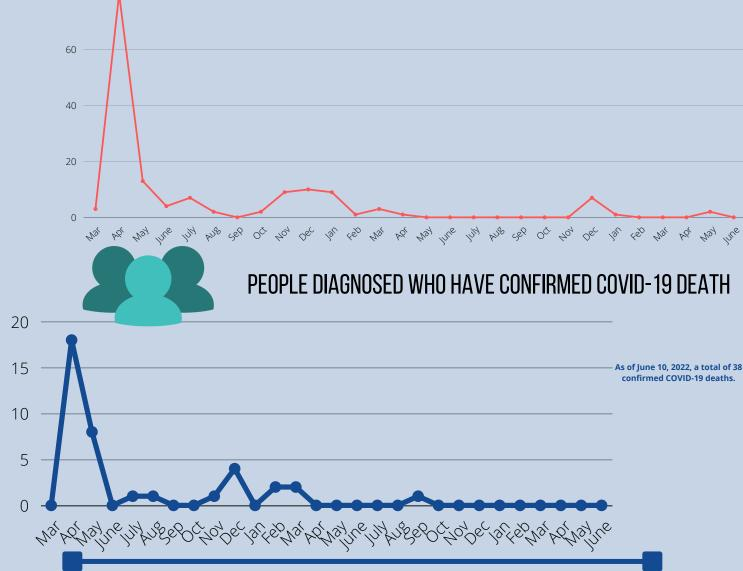
Host Home - 15 2.4% Intermediate Care Facility - 128 20.2% Mental Health Facility - 1 0.2%

> Natural Home - 128 20.2%

Residential Habilitation - 51 8.1%



PEOPLE WHO REQUIRED HOSPITALIZATIONS (N=144)



VACCINATION RATES

- People Supported by DDA 87% (updated 06/09/22)
 - Host Homes 98%
 - ICF 99%
 - Natural Homes 78%
 - Residential Habilitation 100%
 - Supported Living 93%
- Vaccination Boosters 77% (updated 06/09/22)
- Provider Staff– 95% (updated 06/02/2022)
- Provider Staff Eligible for Booster/Received Booster 69% (updated 06/02/2022)
- DDS staff 98% (updated 06/09/2022); Received Booster 93%

