DDS COVID-19 DATA UPDATE

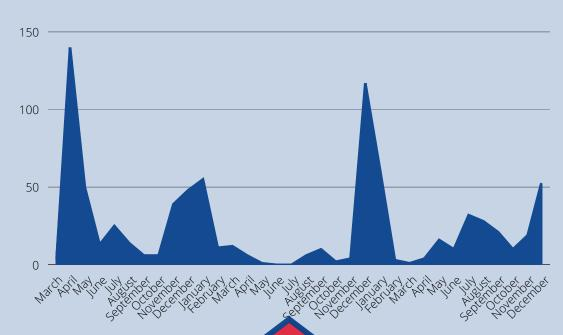
DATA COLLECTED FROM MARCH 2020 - DECEMBER 2022 ON PEOPLE RECEIVING SERVICES FROM DDS





PEOPLE DIAGNOSED WITH COVID -19 BY MONTH

As of December 31, 2022, a total of 766 people receiving services from DDS were diagnosed with COVID-19.



PEOPLE DIAGNOSED WITH COVID-19 BY PLACEMENT TYPE

Host Home - 23 Corrections Facilities -1 0% 3%

- 23 Intermed

Host Home - 23 0% Supported Living - 358

46.8%

Out of State Placement - 7 0%

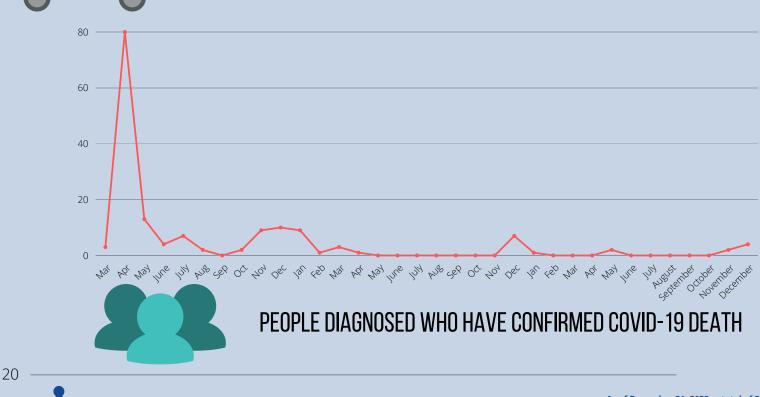
Intermediate Care Facility - 145 19% Mental Health Facility - 1 0%

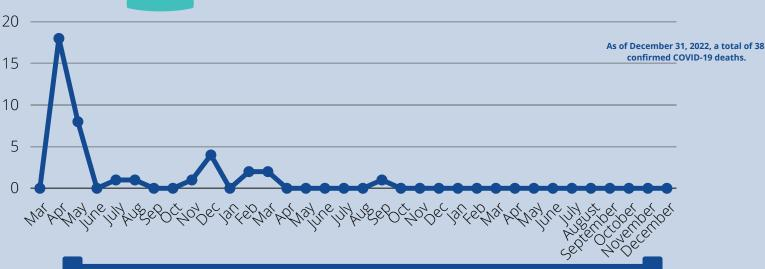
> Natural Home - 169 22.1%

Residential Habilitation - 60 Nursing Home -2 0% 7.8%



PEOPLE WHO REQUIRED HOSPITALIZATIONS (N=144)





VACCINATION RATES

- People Supported by DDA 88% (updated 12/08/22)
 - Host Homes 95%
 - ICF 99.23%
 - Natural Homes 78%
 - Residential Habilitation 100%
 Supported Living 95%
- Vaccination Boosters 78% (updated 12/08/22)
- Provider Staff– 97% (updated 12/21/2022)
 Provider Staff Eligible for Booster/Received Booster 71% (updated 12/21/2022)
- DDS staff 98% (updated 09/22/2022); Received Booster 90%