DDS COVID-19 DATA UPDAT

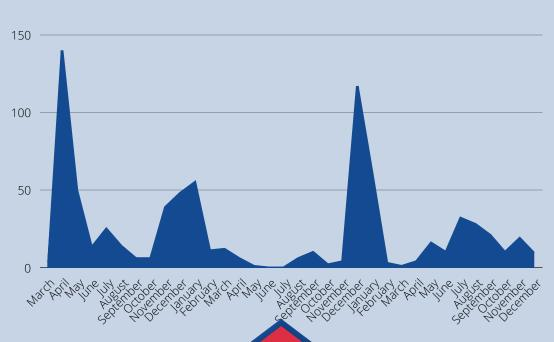
DATA COLLECTED FROM MARCH 2020 - DECEMBER 2022 ON PEOPLE RECEIVING SERVICES FROM DDS





PEOPLE DIAGNOSED WITH COVID -19 BY MONTH

As of December 15, 2022, a total of 741 people receiving services from DDS were diagnosed with COVID-19.



PEOPLE DIAGNOSED WITH COVID-19 BY PLACEMENT TYPE

Corrections Facilities -1 0% Intermediate Care Facility - 134 18.1%

> Mental Health Facility - 1 0%

Natural Home - 162 21.9%


Out of State Placement - 70%

Host Home - 22 0%

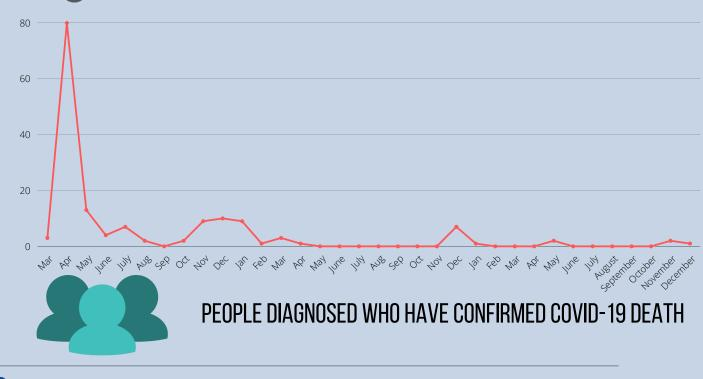
Supported Living - 352

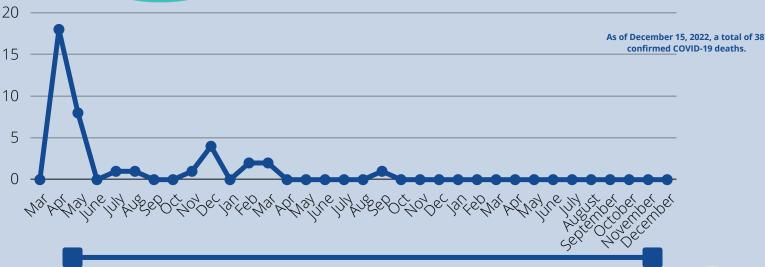
47.6%

Residential Habilitation - 60 Nursing Home -2 0% 8.1%



PEOPLE WHO REQUIRED HOSPITALIZATIONS (N=144)





VACCINATION RATES

- People Supported by DDA 88% (updated 12/08/22)
 - Host Homes 95%
 - ICF 99.23%
 - Natural Homes 78%
 - Residential Habilitation 100%
 - Supported Living 95%
- Vaccination Boosters 78% (updated 12/08/22)
- Provider Staff– 98% (updated 11/16/2022)
- Provider Staff Eligible for Booster/Received Booster 71% (updated 11/16/2022)
- DDS staff 98% (updated 09/22/2022); Received Booster 90%

