# DDS COVID-19 DATA UPDATE

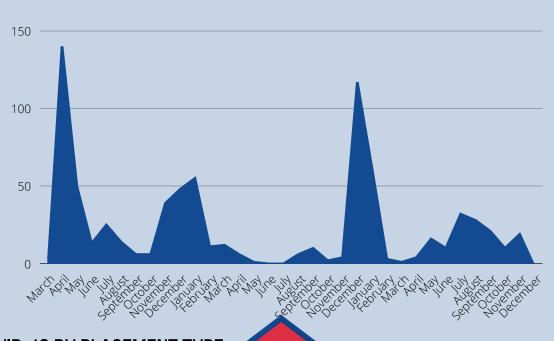
DATA COLLECTED FROM MARCH 2020 - DECEMBER 2022 ON PEOPLE RECEIVING SERVICES FROM DDS





#### PEOPLE DIAGNOSED WITH COVID -19 BY MONTH

As of December 2, 2022, a total of 733 people receiving services from DDS were diagnosed with COVID-19.



### PEOPLE DIAGNOSED WITH COVID-19 BY PLACEMENT TYPE

Corrections Facilities -1 0% Inter


Supported Living - 350 47.9%

Out of State Placement - 6 0%

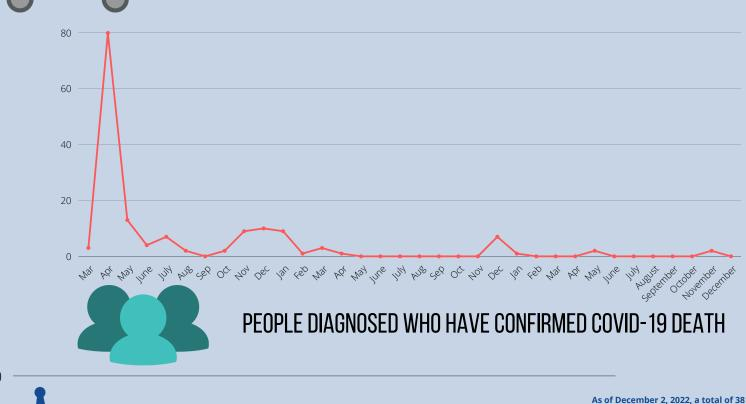
Intermediate Care Facility - 133 18.2% Mental Health Facility - 1 0%

> Natural Home - 160 21.9%

Residential Habilitation - 60 <sub>Nursing Home -2 0%</sub> 8.2%



### PEOPLE WHO REQUIRED HOSPITALIZATIONS (N=144)





# **VACCINATION RATES**

- People Supported by DDA 88% (updated 10/27/22)
  - Host Homes 95%
  - ICF 99.23%
  - Natural Homes 79%
  - Residential Habilitation 100%
  - Supported Living 94%
- Vaccination Boosters 78% (updated 10/27/22)
- Provider Staff– 98% (updated 11/16/2022)
- Provider Staff Eligible for Booster/Received Booster 71% (updated 11/16/2022)
- DDS staff 98% (updated 09/22/2022); Received Booster 90%