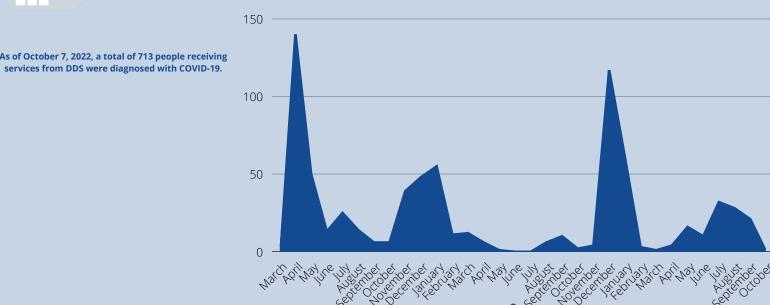
DDS COVID-19 DATA UPDATE

DATA COLLECTED FROM MARCH 2020 - OCTOBER 2022 ON PEOPLE RECEIVING SERVICES FROM DDS





PEOPLE DIAGNOSED WITH COVID -19 BY MONTH



PEOPLE DIAGNOSED WITH COVID-19 BY PLACEMENT TYPE

Corrections Facilities -1 0%

Host Home -18 0.2%

Supported Living - 341

47.9%

Out of State Placement - 6 0%

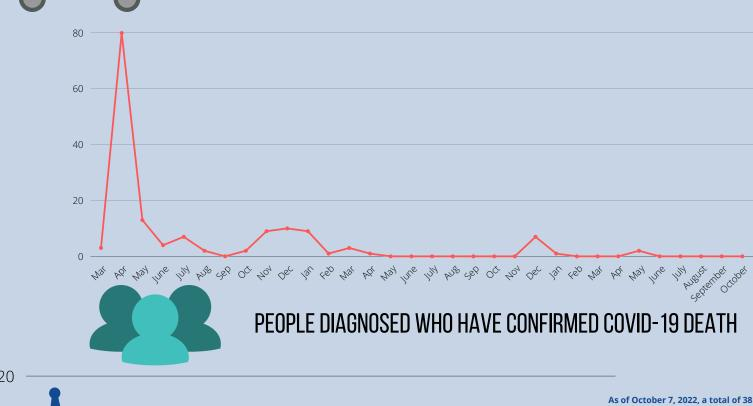
Intermediate Care Facility - 130 18.3% Mental Health Facility - 1 0%

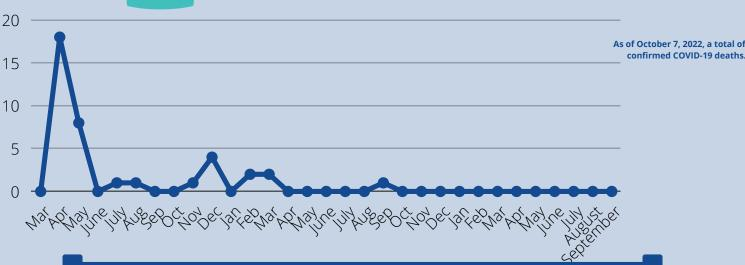
> Natural Home - 154 21.6%

Residential Habilitation - 60 Nursing Home -2 0% 8.4%



PEOPLE WHO REQUIRED HOSPITALIZATIONS (N=144)





VACCINATION RATES

- People Supported by DDA 88% (updated 10/07/22)
 - Host Homes 98%
 - ICF 99.23%
 - Natural Homes 78%
 - Residential Habilitation 100%
 - Supported Living 94%
- Vaccination Boosters 78% (updated 10/07/22)
- Provider Staff– 90% (updated 10/07/2022)
- Provider Staff Eligible for Booster/Received Booster 70% (updated 09/22/2022)
- DDS staff 98% (updated 09/22/2022); Received Booster 90%

COVID-19 VACCINATION

RECORD CARD

FIRST NAME

VACCINATED

VACCINE

DATE