# **DDS COVID-19 DATA UPDATE**

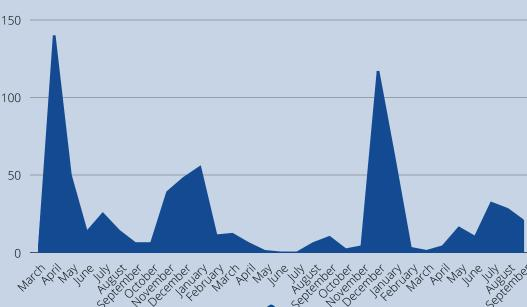
DATA COLLECTED FROM MARCH 2020 - SEPTEMBER 2022 ON PEOPLE RECEIVING SERVICES FROM DDS





#### PEOPLE DIAGNOSED WITH COVID -19 BY MONTH

As of September 30, 2022, a total of 711 people receiving services from DDS were diagnosed with COVID-19.



### PEOPLE DIAGNOSED WITH COVID-19 BY PLACEMENT TYPE

Intermedia

Corrections Facilities -1 0%
Host Home -18 0.2%
Supported Living - 339
47.7%

Out of State Placement - 6 0%

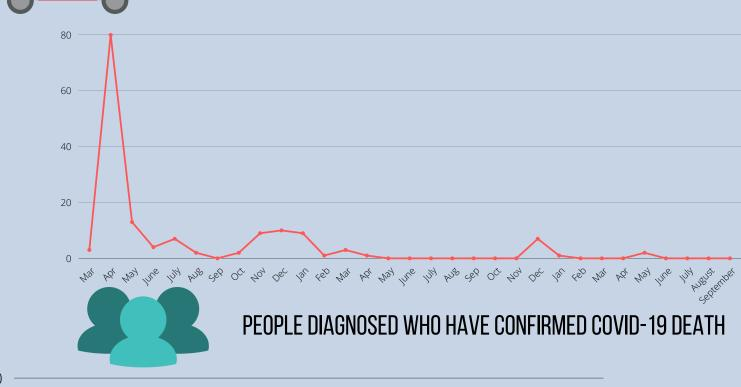
Intermediate Care Facility - 130 18.3% Mental Health Facility - 1 0%

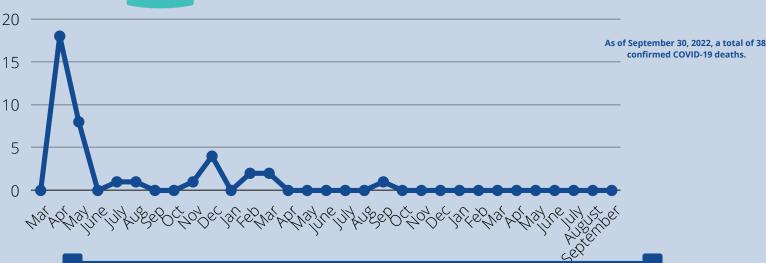
> Natural Home - 154 21.7%

Residential Habilitation - 60 Nursing Home -2 0% 8.5%



### PEOPLE WHO REQUIRED HOSPITALIZATIONS (N=144)





# **VACCINATION RATES**

- People Supported by DDA 88% (updated 09/30/22)
  - Host Homes 98%
  - ICF 99.23%
  - Natural Homes 78%
  - Residential Habilitation 100%
  - Supported Living 94%
- Vaccination Boosters 77.5% (updated 09/30/22)
- Provider Staff– 97% (updated 09/22/2022)
- Provider Staff Eligible for Booster/Received Booster 70% (updated 09/22/2022)
- DDS staff 98% (updated 09/22/2022); Received Booster 90%

COVID-19 VACCINATION

RECORD CARD

FIRST NAME

VACCINATED

VACCINE

DATE