# DDS COVID-19 DATA UPDATE

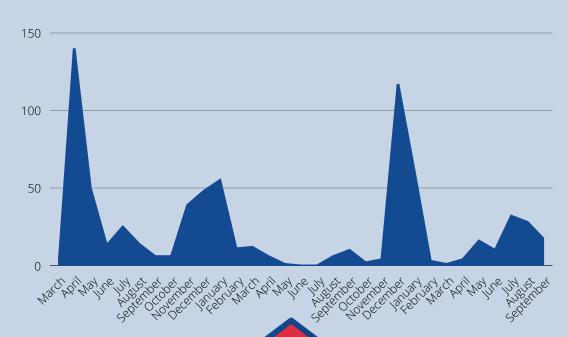
DATA COLLECTED FROM MARCH 2020 - SEPTEMBER 2022 ON PEOPLE RECEIVING SERVICES FROM DDS





#### PEOPLE DIAGNOSED WITH COVID -19 BY MONTH

As of September 23, 2022, a total of 709 people receiving services from DDS were diagnosed with COVID-19.



### PEOPLE DIAGNOSED WITH COVID-19 BY PLACEMENT TYPE

Corrections Facilities -1 0%

Host Home -18 0.2%

Supported Living - 338

47.8%

Out of State Placement - 6 0%

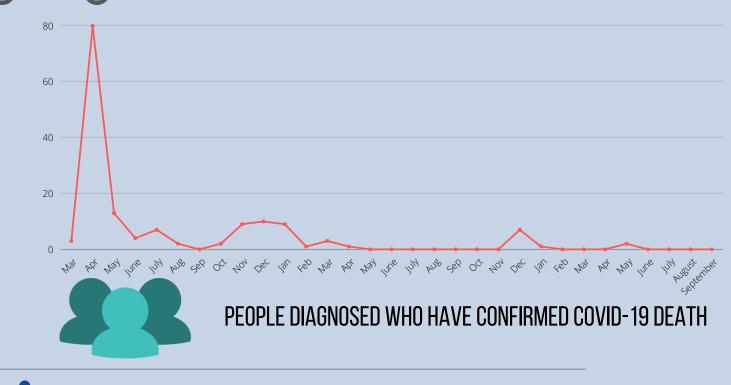
Intermediate Care Facility - 130 18.4% Mental Health Facility - 1 0%

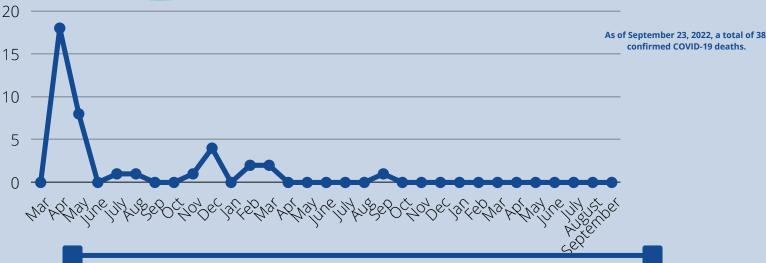
> Natural Home - 153 21.6%

Residential Habilitation - 59 Nursing Home -2 0% 8.3%



### PEOPLE WHO REQUIRED HOSPITALIZATIONS (N=144)





# **VACCINATION RATES**

- People Supported by DDA 88% (updated 09/22/22)
  - Host Homes 99%
  - ICF 99.6%
  - Natural Homes 78%
  - Residential Habilitation 100%
  - Supported Living 94%
- Vaccination Boosters 77% (updated 09/22/22)
- Provider Staff– 97% (updated 09/22/2022)
- Provider Staff Eligible for Booster/Received Booster 70% (updated 09/22/2022)
- DDS staff 98% (updated 09/22/2022); Received Booster 90%