DDS COVID-19 DATA UPDATE

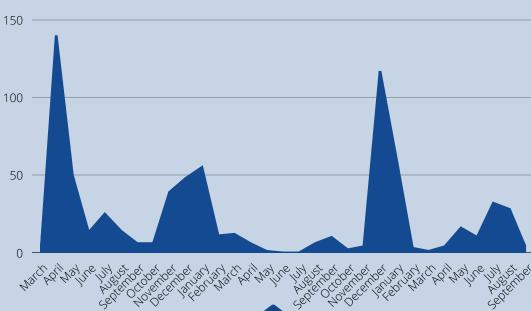
DATA COLLECTED FROM MARCH 2020 - SEPTEMBER 2022 ON PEOPLE RECEIVING SERVICES FROM DDS





PEOPLE DIAGNOSED WITH COVID -19 BY MONTH

As of September 8, 2022, a total of 696 people receiving services from DDS were diagnosed with COVID-19.



PEOPLE DIAGNOSED WITH COVID-19 BY PLACEMENT TYPE

Intermedia

Corrections facilities -1 0%
Host Home -17 0.2%
Supported Living - 332
47.8%

Out of State Placement - 6 0%

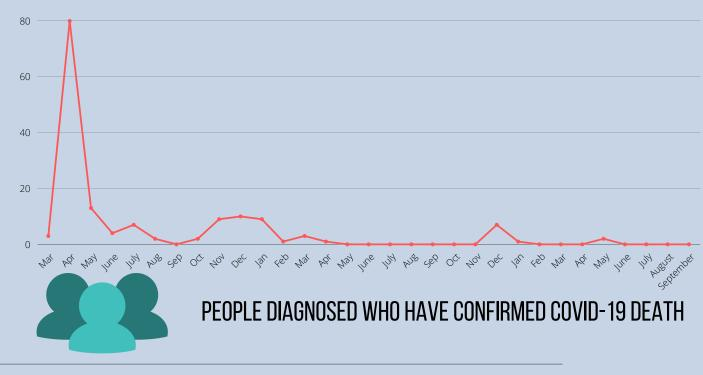
Intermediate Care Facility - 128 18.4% Mental Health Facility - 1 0%

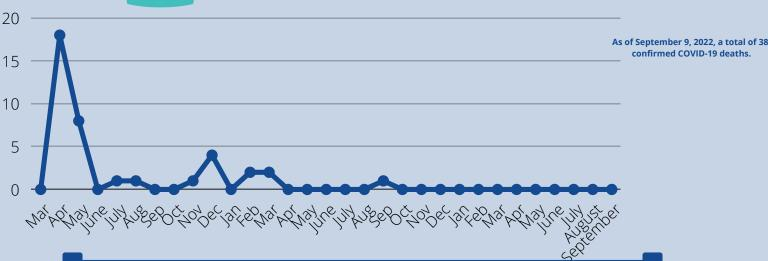
> Natural Home - 150 21.6%

Residential Habilitation - 59 Nursing Home -2 0% 8.5%



PEOPLE WHO REQUIRED HOSPITALIZATIONS (N=144)





VACCINATION RATES

- People Supported by DDA 88% (updated 09/08/22)
 - Host Homes 99%
 - ICF 99.6%
 - Natural Homes 79%
 Decidential Hebilitation
 - Residential Habilitation 100%
 - Supported Living 93%
- Vaccination Boosters 77% (updated 09/08/22)

• Provider Staff- 96% (updated 09/09/2022)

DDS staff - 98% (updated 08/25/2022); Received Booster – 94%

COVID-19 VACCINATION

RECORD CARD

FIRST NAME

VACCINATED

VACCINE

DATE

• Provider Staff Eligible for Booster/Received Booster 72% (updated 09/09/2022)