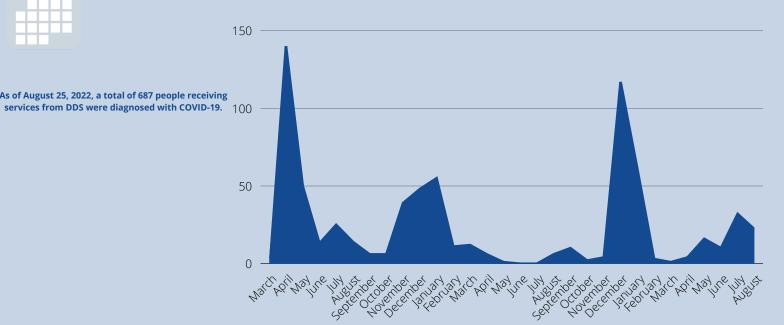
DDS COVID-19 DATA UPDAT

DATA COLLECTED FROM MARCH 2020 - AUGUST 2022 ON PEOPLE RECEIVING SERVICES FROM DDS





PEOPLE DIAGNOSED WITH COVID -19 BY MONTH



PEOPLE DIAGNOSED WITH COVID-19 BY PLACEMENT TYPE



Nursing Home -2 0.4% Corrections facilities -1 0.2% Supported Living - 329 47.9% Out of State Placement - 6 0.8%

Intermediate Care Facility - 128 18.6% Mental Health Facility - 1 0.1%

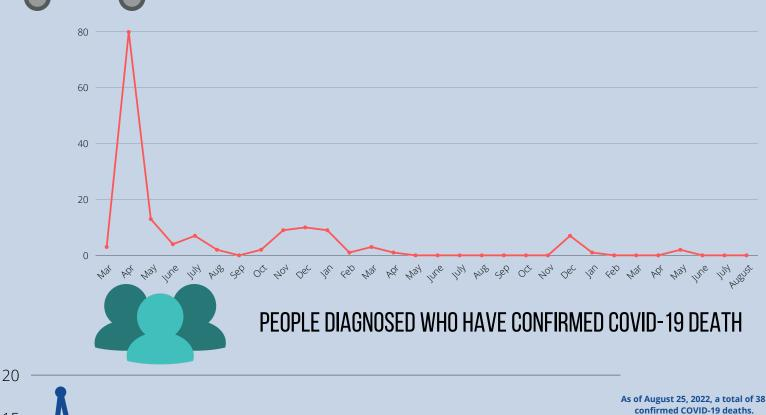
> Natural Home - 144 21%

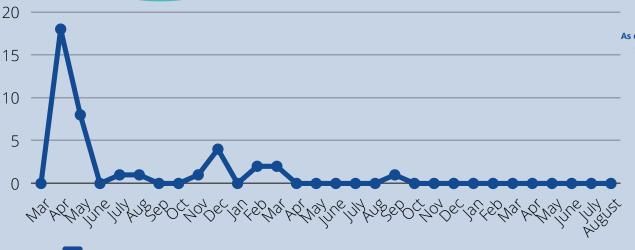
Residential Habilitation - 59 8.6%

2.5%



PEOPLE WHO REQUIRED HOSPITALIZATIONS (N=144)





VACCINATION RATES

- People Supported by DDA 88% (updated 08/25/22)
 - Host Homes 99%
 - ICF 99.6%
 - Natural Homes 79%
 - Residential Habilitation 100%
 - Supported Living 93%
- Vaccination Boosters 77% (updated 08/25/22)
- Provider Staff– 96% (updated 08/25/2022)
- Provider Staff Eligible for Booster/Received Booster 69% (updated 08/25/2022)
- DDS staff 98% (updated 08/25/2022); Received Booster 94%

COVID-19 VACCINATION VACCINE