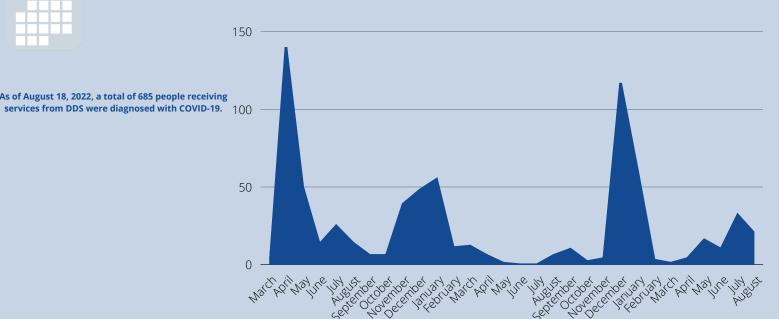
# DDS COVID-19 DATA UPDA1

DATA COLLECTED FROM MARCH 2020 - AUGUST 2022 ON PEOPLE RECEIVING SERVICES FROM DDS





#### PEOPLE DIAGNOSED WITH COVID -19 BY MONTH



### PEOPLE DIAGNOSED WITH COVID-19 BY PLACEMENT TYPE



Nursing Home -2 0.4% Corrections facilities -1 0.2% Supported Living - 327

Out of State Placement - 6 0.8%

47.7%

2.5% Intermediate Care Facility - 128 18.7%

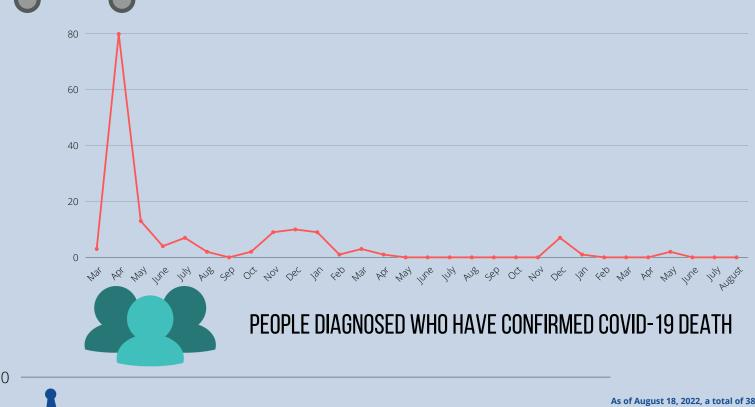
Mental Health Facility - 1 0.1%

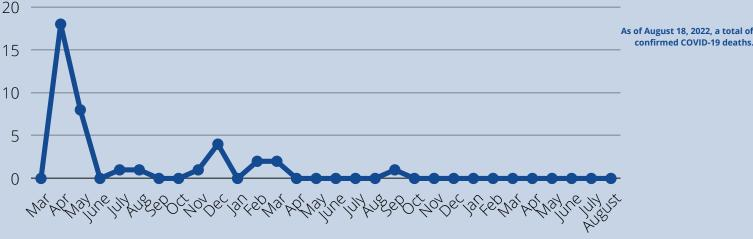
Natural Home - 144 21%

Residential Habilitation - 59 8.6%



#### PEOPLE WHO REQUIRED HOSPITALIZATIONS (N=144)





## **VACCINATION RATES**

- People Supported by DDA 88% (updated 08/18/22)
  - Host Homes 100%
  - ICF 99.6%
  - Natural Homes 79%
  - Residential Habilitation 100%
  - Supported Living 93%
- Vaccination Boosters 77% (updated 08/18/22)
- Provider Staff– 96% (updated 08/11/2022)
- Provider Staff Eligible for Booster/Received Booster 68% (updated 08/11/2022)

UPDATED 08/18/22

DDS staff - 98% (updated 07/28/2022); Received Booster – 94%

