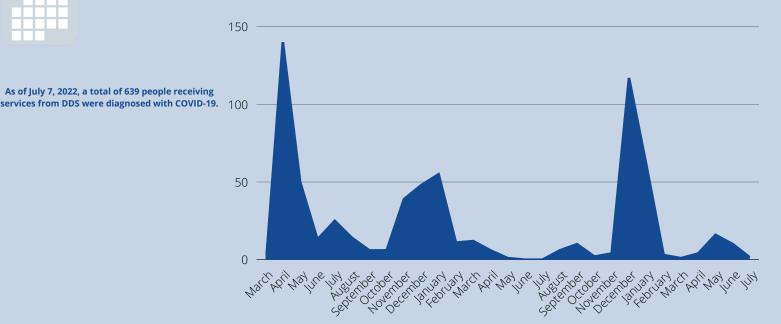
DDS COVID-19 DATA UPDATE

DATA COLLECTED FROM MARCH 2020 - JULY 2022 ON PEOPLE RECEIVING
SERVICES FROM DDS





PEOPLE DIAGNOSED WITH COVID -19 BY MONTH



PEOPLE DIAGNOSED WITH COVID-19 BY PLACEMENT TYPE



Corrections facilities -1 0.2% Nursing Home -2 0.4%

> Supported Living - 305 47.7%

Out of State Placement - 7 1.2%

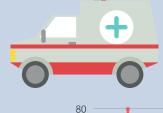
2.3% Intermediate Care Facility - 127 19.9%

Mental Health Facility - 1 0.2%

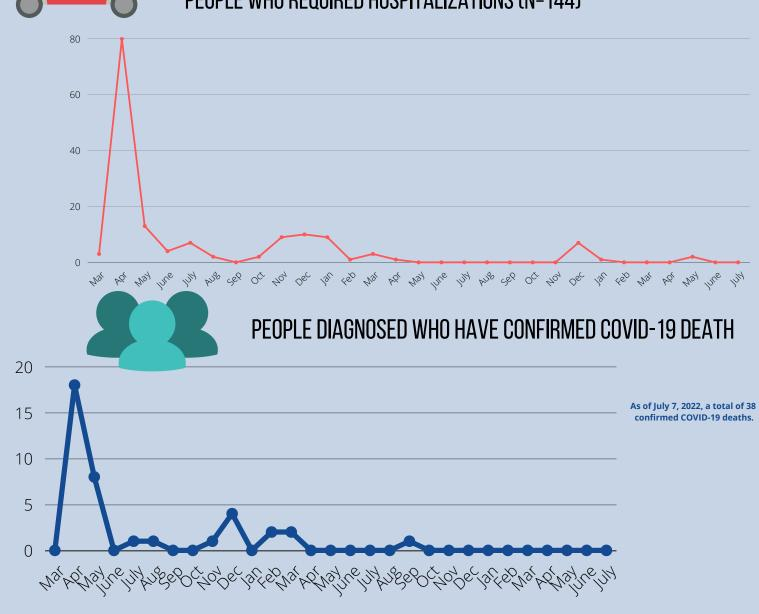
Natural Home - 129 20.2%

Residential Habilitation - 52 8.1%

Host Home - 15



PEOPLE WHO REQUIRED HOSPITALIZATIONS (N=144)



VACCINATION RATES

- People Supported by DDA 87% (updated 07/07/22)
 - Host Homes 99%
 - ICF 99.6%
 - Natural Homes 76%
 - Residential Habilitation 100%
 - Supported Living 94%
- Vaccination Boosters 77% (updated 07/07/22)
- Provider Staff– 91% (updated 06/30/2022)
- Provider Staff Eligible for Booster/Received Booster 66% (updated 06/30/2022)
- DDS staff 98% (updated 07/07/2022); Received Booster 94%