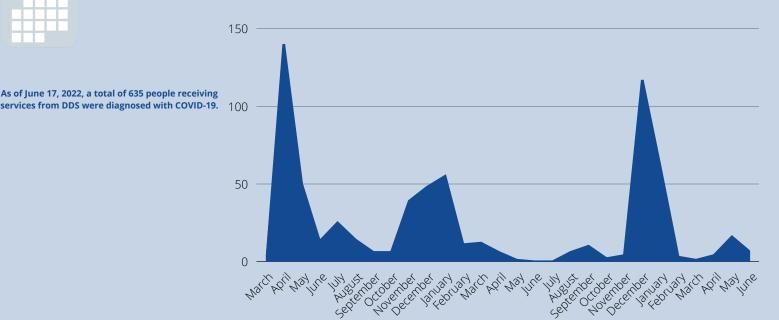
DDS COVID-19 DATA UPDATE

DATA COLLECTED FROM MARCH 2020 - JUNE 2022 ON PEOPLE RECEIVING
SERVICES FROM DDS





PEOPLE DIAGNOSED WITH COVID -19 BY MONTH



PEOPLE DIAGNOSED WITH COVID-19 BY PLACEMENT TYPE



Corrections facilities -1 0.2% Nursing Home -2 0.4% Supported Living - 301

47.4%

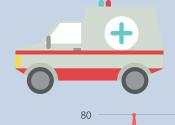
Out of State Placement - 7 1.2%

2.4% Intermediate Care Facility - 127 20% Mental Health Facility - 1 0.2%

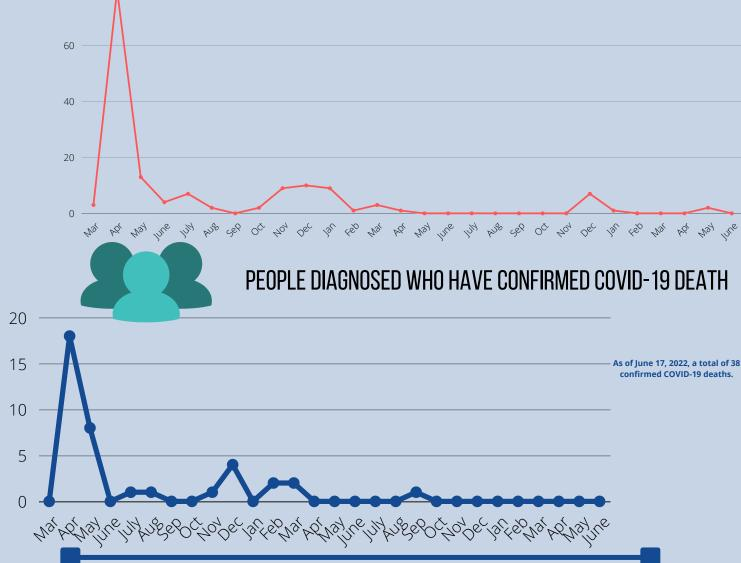
> Natural Home - 129 20.3%

Residential Habilitation - 52 8.2%

Host Home - 15



PEOPLE WHO REQUIRED HOSPITALIZATIONS (N=144)



VACCINATION RATES

- People Supported by DDA 87% (updated 06/16/22)
 - Host Homes 98%
 - ICF 99%
 - Natural Homes 78%
 - Residential Habilitation 100%
 - Supported Living 93%
- Vaccination Boosters 77% (updated 06/16/22)
- Provider Staff– 95% (updated 06/16/2022)
- Provider Staff Eligible for Booster/Received Booster 68% (updated 06/16/2022)
- DDS staff 98% (updated 06/16/2022); Received Booster 93%